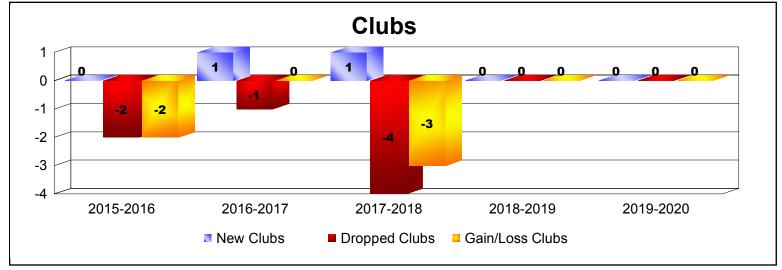
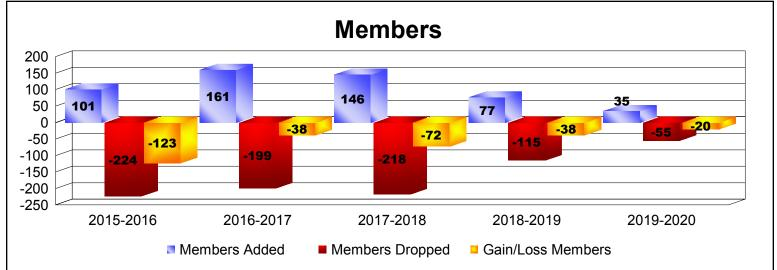
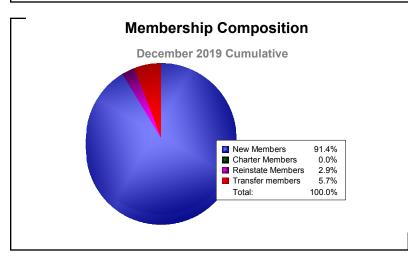
District 16 N

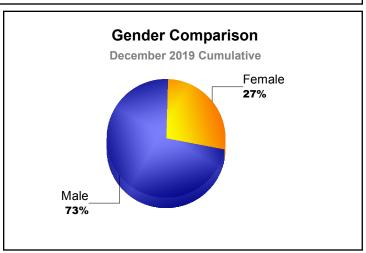
As of December 2019 Cumulative

Year	New Clubs	Dropped Clubs	Gain/ Loss Clubs	New Members	Charter Members	Reinstate Members	Transfer Members	Total Member Added	Total Members Dropped	Gain/ Loss Members
2015-2016	0	-2	-2	90	1	5	5	101	-224	-123
2016-2017	1	-1	0	121	25	10	5	161	-199	-38
2017-2018	1	-4	-3	89	26	28	3	146	-218	-72
2018-2019	0	0	0	70	0	4	3	77	-115	-38
2019-2020	0	0	0	32	0	1	2	35	-55	-20
Average	0	-1	-1	80	10	10	4	104	-162	-58









MBR0065 Page 1 of 1 1/6/2020 4:34:22AM